

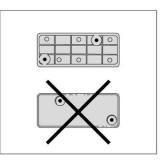


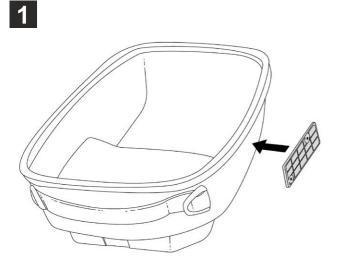
USER GUIDE COMBINATION LOCK

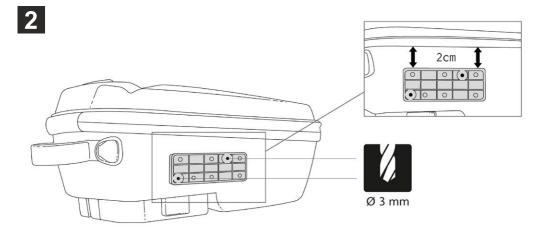
WWW.SHAD.ES

#	Piece	Quantity
1	Combination lock	1
2	Plate	1
3	Screw 3x12	2

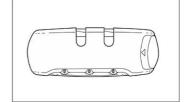




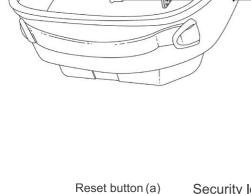












Dials(b)

Button(c)

Security lock

The original number is 0-0-0; To set your personal combination, follow these steps. 1.Put the dials at its original number 0-0-0; 2.Press down the restet button (a) with a tool until you hear the "click" sound.

3. Set your combination by turning the dials (b) for example 8-8-8. Then. 4.Push the button (c) towards to the direction of arrow and the reset button (a) will be back when you hear the "click" sound.

Now you have finished setting your personal combination. Please remember it by heart.

DESIGNED IN BARCELONA **Since 1973**

SHAD EUROPE NADS HEADQUARTERS

T: (+34) 935 795 866 Octave Lecante, 2-6 Mollet del Valles, 08100 Barcelona - Spain

SHAD CHINA

SHAD USA

T: (+1) 305 652 6366 19096 NE 4th Court Miami FL, 33179 USA

SHAD INDONESIA

T: (+62) 21 2271 8560 JI. Kemang Selatan VIII No.56 Unit B Jakarta 12730 Indonesia

T: (+86) 21 6236 5730 Room 501 (Zone 1-T3), No.1, Lane 268, Tai Hong Road, MinHang District, 201107 Shanghai - China

WWW.SHAD.ES



RESOURCE REDUCTION 60% SELF SUSTAINING FACTORIES 1200 TREES PLANTED





WWW.SHAD.ES